Gas Data Portal

national gas transmission

27th July 2023 We will begin at 10.02 to allow ever<u>yone to join</u>

Welcome and Opening

Thank you for joining us today

This Gas Data Portal Webinar is an opportunity to learn more about the portal and ask questions.



Nicola Lond Operational Liaison & Business Delivery Manager

Who will be speaking?



Neil Rogers Product Analyst



Nera Lenden Customer & Stakeholder Business Partner



Should last around 45 minutes

Questions and Polls via slido.com using #NGTDP

Logistics









Slides and recording will be circulated

All attendees on mute and cameras off

Agenda

Introduction the Gas Data Portal

What has been implemented

Insight to areas of focus

User Engagement

Opportunity for Questions

What's new?

Launch of National Gas Transmission Data Portal

The new **National Gas Transmission Data Portal** (previously MIPI) aims to improve the user experience, provide easier access to data and lay the foundation for future changes and improvements. The portal has been redesigned and rebranded with a focus on providing gas operational data for existing users while also catering for new enquiring users on their journey to Net Zero.

Our journey so far



What the Gas Data Portal delivers:

- o An exciting new Data Portal Homepage
- Access to Gas system status (previously Prevailing View)
- Easier access to our 12,000 data items and suite of operational reports
- Consolidated user and technical guidance
- Improved Power Query MS Excel Integration
- Easier access to request new data (Data Triage)

National Gas Transmission Data Portal



Homepage

- The landing page for the Gas Data Portal
- sign posts to the key components of the site.



Gas system status

Gas System Status (previously Prevailing View)

Allows you to navigate through the site to

• The key components were all available within

understand the latest gas system information.

Current status of the UK gas market

Prevailing View.

•

and terminals.

Gas flow data ∨

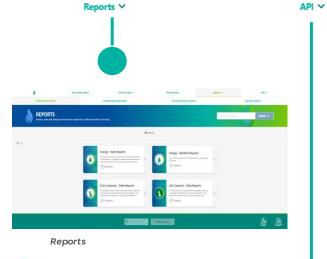
- It also has data about demand and Linepack.
- Latest gas flow data is available in table and graph formats.



Find gas data

Find gas data

- Previously Data Item Explorer
- Users can easily access the 12,000 different data points.
- Clickable Icons We have tried to make it . easier for the User to understand what each of the data points are by adding clickable icons for definitions.



- Our new Reports portal provides the different suite of reports in a more structured and easy to use design.
- Easier access We have made it easier to access all the reports services such as Customisable Downloads, Capacity Reports and Daily Summary Reports all under one banner.

2 2 2

DATA ITEM SOAP API This API gives access to data that is published about gas transmission data items

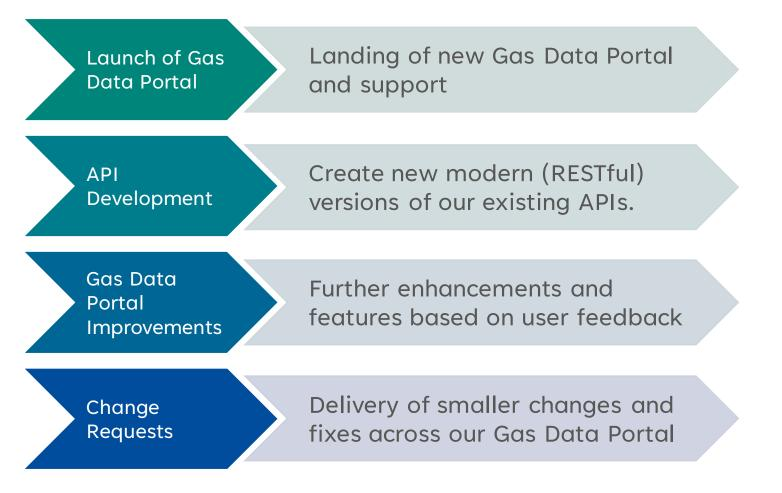
APIs

- Our Application Programming Interface (API) information is now available within the Gas Data Portal.
- Our API service remains unchanged

Nationa	l Gas	Transmi	ission	
---------	-------	---------	--------	--

Roadmap for Information Provision





Quick Poll



What's important to you that you would like to see more of?

Gas Data Portal User Community

We are creating a targeted User Community for the Gas Data Portal, to allow

us to keep you updated with all Gas Data Portal changes.

This will enable you to have a voice on upcoming changes and also be informed with all Gas Data Portal related activities.

<u>Updates will include:</u>

- Transformation Project Progress Updates
- ✓ Polls/Surveys for future Gas Data Portal changes
- ✓ Upcoming planned outages
- ✓ High priority Incident updates

A Gas Data Portal Community Form will be circulated after this webinar.

Please register your interest so we can keep you updated on future developments.



Support & Feedback

What's support is available?

Built into the site are specific reference points to help you navigate:





CONTACT US

Give website feedback or ask us a question:

box.operationalliaison@nationalgrid.com 01926 656 474

Send a request for gas transmission data

POLICIES

Accessibility statement Data disclaimer How we use cookies Modern slavery statement Privacy policy Terms and conditions ABOUT About the data portal Glossary Sitemap Technical guidance

Support	Description	
Information Icon	Each report and data item will have information icon which when clicked will provide a description of the report/data item	
About the Data Portal	Provides a high level overview of the key areas of the site and their purpose.	А
Glossary	List the key terms and definitions you may across from using the site.	tl
Sitemap	Outlines the navigation areas that are available on the site.	B
Technical Guidance	Provides some definitions and guides on specific technical areas of the site.	



As you start to explore the new site, if there are any issues you experience or have any questions then please contact us at Box.OperationalLiaison@nationalgrid.com

Data Requests & Data Triage

If you have a request for new operational data:

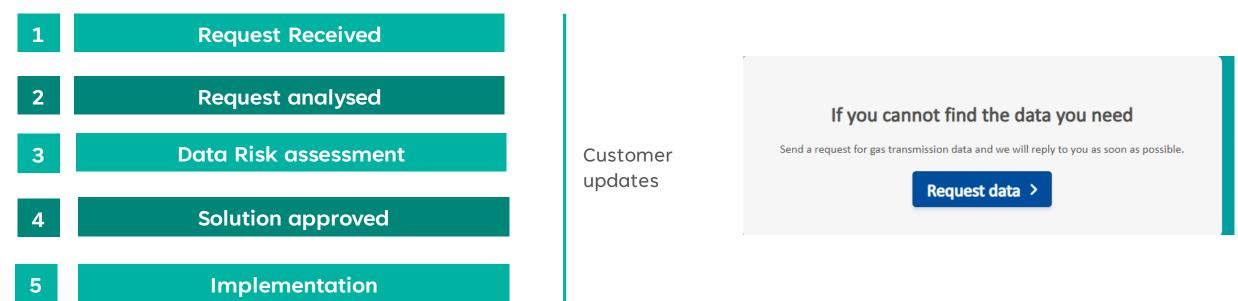
On the home screen there is a button to request data

This is for New Operational Data items and will send an email to our team.

The request will follow the Data Triage Process







National Gas Transmission | Private & Confidential

Quick Poll – Results



What's important to you that you would like to see more of?





(
ightarrow

What next?

You will receive the recording and materials from today's session



anything specific please get in touch: Box.OperationalLiaison@nationalgrid.com

Feedback is important to us, therefore if you have not already taken part, we would like to put you forward for a survey



Thank you

